ODORANT INJECTION SYSTEM

Model Dosaodor-D with Standard Electronic Control Unit





Description

Dosaodor-D is a computerized odorant injection system for natural gas that uses patented solenoid injector technology that eliminates the need for plunger pumps.

The solenoid injectors permit odorant injection accuracy to be maintained over the entire range of the system, approaching infinite turn down.

Automatic calibration during operation adjusts for any changes in mechanical components and detects failures for report by exception alarming.

The system can also be configured to use two solenoid injection valves and/or an emergency backup absorption system.

The system can be configured and operation data viewed using an integrated push button panel and display.

A printer option is also available for local hard copy documentation of system operations (gas flow rates, injection rates, configuration changes and alarms).

Dosaodor-D has standard modbus registers for real-time data and archiving history.

This data can be read locally by a laptop computer or remotely using third party SCADA products.

DosaLink mini-SCADA software is available for local or remote configuration and operation of the system including: automatic polling and display of real time and historical data, monitoring for report by exception alarming and relational data base archival of historical data.

The historical data can be exported in ODBC format for analysis and reports using commercially available relational data base software products.







Benefits

- Consistent odorization proportional to entire range of gas flow rate that can result in reduced nuisance leak calls and a reduction in odorant consumption.
- Significantly reduced maintenance as compared to plunger pump odorant systems.
- Variety of redundancy options for odorization.
- Documentation of operations and report by exception alarming obtained through local hard copy, on-site RTU or flow computer, DosaLink mini-SCADA or third party SCADA using modbus.
- User friendly local or remote configuration.
- Injection system automatic calibration during operation.



Operation

Dosaodor-D uses the up stream pressure, at a pressure reducing station, to inject odorant into the down stream gas flow. A differential pressure of 1 bar / 14.5 psi is required for injection.

If adequate differential pressure is not available please contact our commercial department for the evaluation of any possible customizations.

Gas flow rate is obtained through either corrected gas volume pulse input (low frequency) or an instantaneous flow rate analog input (4-20 mA).

The gas flow rate can also be configured manually to be a fixed value. Odorant injection rate is then calculated using accumulated flow in order to reduce variability.

In cases where the station does not have a flow computer, the Dosaodor-D can be connected directly to a low frequency pulse output from the turbine, or an analog output from a differential pressure transmitter (3051, 3095 etc.).

A calibration cylinder is used to monitor the actual use of odorant. Variability between the calculated injection volume and actual is used to automatically adjust various parameters for any changes in the system and to detect alarm conditions or system failure.

The electronic control unit contains intrinsic safety barriers and provides power for all components of the system.

In the event of power failure, configuration information and archived historical data is maintained with on board battery back up. Also, a digital relay is available that can initiate operation of an emergency stand-by absorption odorizing system.

Dosaodor-D is designed for purging of the odorant loop in the event that mechanical maintenance is required.

Depending on the gas flow rate and on odorant type (concentration) will be defined the correct Maximum injection rate.

Example tables:

International standard unit

Maximum injection rate	Maximum gas volume Sm³/h	
l/h	40 mg/Sm³ (THT)	10 mg/Sm³ (Mercaptan)
0,5	12.500	50.000
1,0	25.500	100.000
2,0	50.000	200.000
4,0	100.000	400.000
6,0	150.000	600.000
8,0	200.000	800.000
10,0	250.000	1.000.000
12,0	300.000	1.200.000
14,0	350.000	1.400.000

U.S. standard unit

Maximum injection rate lbs/h (at 6.75 lbs/gal)	Maximum gas volume MSCF/h	
	1.0 lbs/MMSCF (THT)	0.5 lbs/MMSCF (Mercaptan)
0.89	892	1,783
1.78	1,783	3,567
3.57	3,567	7,133
7.13	7,133	14,267
10.68	10,698	21,400
14.27	14,267	28,534
17.83	17,834	35,667
21.40	21,400	42,800
24.97	24,967	49,934

Electronic control unit



Technical specifications

• Construction material : 10/10 mm steel plate

• Finish : RAL 7032 grey epoxy powder coat

• Door : Lockable with window

• Installation : Wall mount

• Weight : 22 kg/49 lbs (medium complexity configuration)

• Power supply options : 12Vdc+/-15%

: 115 Vac 60Hz

: 230 Vac 50Hz

• Electromagnetic interference : Consistent with 89/336/CE standard

• Humidity : 10% – 90% non-condensing

Electronic control unit

Input signals

Calibration cylinder high level
Calibration cylinder low level
Flow Computer alarm signal
Discrete (EExi)
Discrete

Flow Computer instantaneous flow rate : Pulse (max 1 Hz)
Flow Computer instantaneous flow rate : Analog (4-20 mA)

Output signals

Injection solenoid valve control : Discrete (12 Vdc EExe)

(Primary)

Injection solenoid valve control : Discrete (12 Vdc EExe)

(Secondary, B.2 only)

Calibration cylinder refill valve : Discrete (12 Vdc EExe)
Emergency circuit control : Discrete (12 Vdc EExe)

Injected odorant : Pulse (1 Hz)
Distributed gas volume : Pulse (1 Hz)
Injector failure (Primary) : Discrete
Injector failure (Secondary, B.2 only) : Discrete
Emergency circuit enabled : Discrete

(Also indicates that the Dosaodor-D unit is in disabled mode)

Odorant tank level : Discrete

Instantaneous odorant concentration : Analog (4-20 mA)
Daily odorant concentration : Analog (4-20 mA)

Communication ports

One RS-232 serial port is available for local configuration or connected to an GSM modem.

Display

Back-lit alphanumeric 4 line by 40 character LCD.

Operative modes

OFF – MANUAL – AUTOMATIC – WASHING all selectable by appropriate function keys. Operation INJECTOR 1 - INJECTOR 2 - INJECTOR 1-2 (with B.2 option only).

Configuration protection

Keyed switch for configuration mode selection and battery backed memory to maintain internal configuration data in the event of power failure.

Optional integrated printer

Dot matrix, 42 characters/line, allows for a local hard copy of alarms, operating history and reports.

Pneumatic panel

Technical specifications

• Material : 20/10 mm stainless steel plate

• Installation : Wall mount

• Weight : 25 – 45 kg (55 - 100 lbs)

(based on configuration)

• Overpressure relief valve : Stainless steel with following rating options

14 bar (203 psi) 38 bar (551 psi) 60 bar (870 psi)

• Electrical protection : Explosion proof and intrinsically safe

• Material electrical protection : Available for European and

North American standards

Mechanical connections : Odorant inlet and discharge

DN 1/4" double ferrule fitting for DN 6x1 pipe

Gas inlet and discharge

DN 1/4" single ferrule fitting for DN 8x1 pipe

• Maximum working pressure : Supply 100 bar (1450 psi)

Injection 14 bar (203 psi)

38 bar (551 psi) 60 bar (870 psi)

• Odorant flow rate : 0,5 – 14,0 l/h (0.89 – 24.97 Pound/h at 6.75 lbs/gal)

• Temperature : Working -10 °C +60 °C

Calibration cylinder specifications

Body material : Stainless steel
Maximum working pressure : 14 bar (203 psi)

38 bar (551 psi) 60 bar (870 psi)

• Maximum design pressure : 100 bar (1450 psi)

Solenoid valves specifications

• Body material : Stainless steel

• Gasket material : FKM

Valve operation : Electromagnetic
Maximum working pressure : 14 bar (203 psi)

38 bar (551 psi) 60 bar (870 psi)

• Power requirements : 12 Vdc

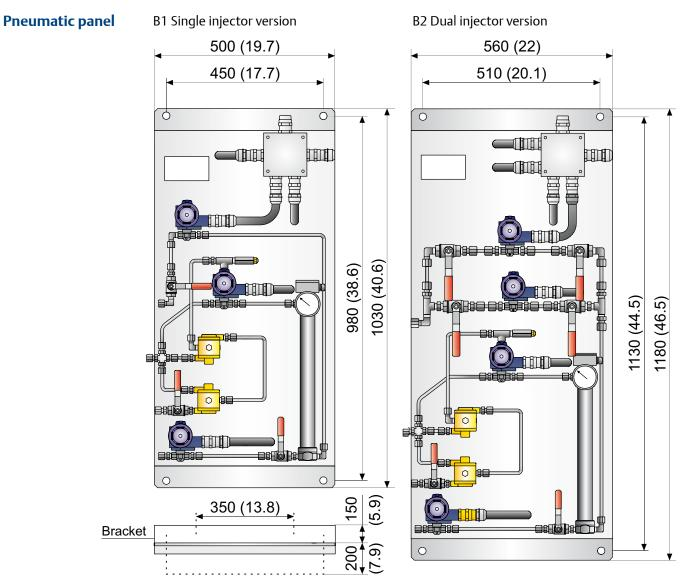
Stabilizer filter SA/2 specifications

• Body material : Steel

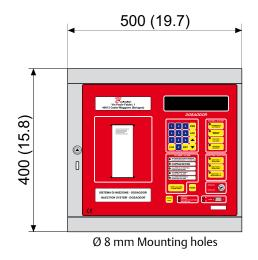
Maximum working pressure : 100 bar (1450 psi)
Gasket material : Nitrile (NBR) rubber



Overall dimensions mm (inch)



Electronic control unit





DosaLink software

DosaLink software enables complete configuration, whether local or remote, of the odorizing system, measurement of data in real time, management of historical data and control of alarm events. Connection is via serial port or modem (dial-up or GSM).

The main specifications of the DosaLink software are as follows:

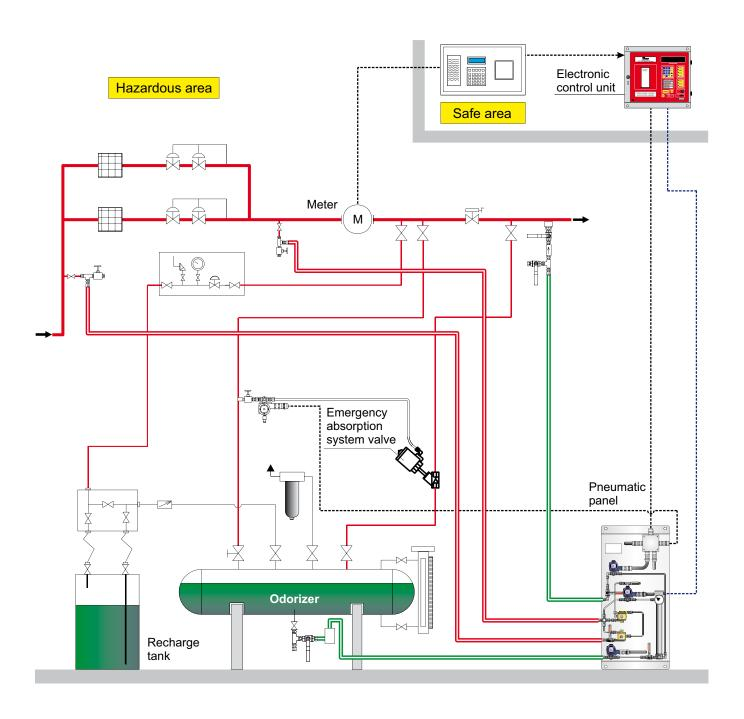
- MS Windows interface
- Single configuration point for each part of the equipment
- Complete configuration for each part of the equipment
- Periodic consultation of real time data, historical data and alarms
- Display of real time data, historical data and alarms
- Telealarm enabled with DosaLink software in progress
- Automatic archiving of historical data in relational database
- Export of historical data in ODBC format for relational databases (Access) or in Excel format

Minimum software and hardware requirements

- Windows XP, Windows 7 operating system
- Necessary disk space 30 MB
- Screen resolution 1024 x 768 min.



System with Absorption Type Emergency Tank Installation Schematic



Industrial Regulators

Emerson Process Management Regulator Technologies, Inc.

USA - Headquarters

McKinney, Texas 75070 USA Tel: +1 800 558 5853 Outside US: +1 972 548 3574

Europe

Bologna 40013, Italy Tel: +39 051 419 0611

Asia-Pacific

Shanghai 201206, China Tel: +86 21 2892 9000

Middle East and Africa

Dubai, United Arab Emirates Tel: +971 4811 8100

Natural Gas Technologies

Emerson Process Management Regulator Technologies, Inc.

USA - Headquarters

McKinney, Texas 75070 USA Tel: +1 800 558 5853 Outside US: +1 972 548 3574

Bologna 40013, Italy Tel: +39 051 419 0611 Chartres 28008, France Tel: +33 2 37 33 47 00

Asia-Pacific

Singapore 128461, Singapore Tel: +65 6770 8337

Middle East and Africa

Dubai, United Arab Emirates Tel: +971 4811 8100

LP-Gas Equipment

Emerson Process Management Regulator Technologies, Inc.

USA - Headquarters

McKinney, Texas 75070 USA Tel: +1 800 558 5853 Outside US: +1 972 548 3574

TESCOM

Emerson Process Management Tescom Corporation

USA - Headquarters

Elk River, Minnesota 55330-2445 USA Tel: +1 763 241 3238 +1 800 447 1250

Europe

Selmsdorf 23923, Germany Tel: +49 38823 31 287

Asia-Pacific

Shanghai 201206, China Tel: +86 21 2892 9499

For further information visit <u>www.emersonprocess.com/regulators</u>

Our Global Product Brands:







The Emerson logo is a trademark and service mark of Emerson Electric Co. All other marks are the property of their prospective owners. Fisher, Tartarini, Francel, Emerson Process Management and the Emerson Process Management design are marks of the Emerson Process Management group of companies.

The contents of this publication are presented for informational purposes only, and while every effort has been made to ensure their accuracy, they are not to be construed as warranties or guarantees, express or implied, regarding the products or services described herein or their use or applicability. We reserve the right to modify or improve the designs or specifications of such products at any time without notice.

Emerson Process Management does not assume responsibility for the selection, use or maintenance of any product. Responsibility for proper selection, use and maintenance of any Emerson Process Management product remains solely with the purchaser.

O.M.T. Officina Meccanica Tartarini S.R.L., Via P. Fabbri 1, I-40013 Castel Maggiore (Bologna), Italy R.E.A 184221 BO Cod. Fisc. 00623720372 Part. IVA 00519501209 N° IVA CEE IT 00519501209, Cap. Soc. 1.548 000 Euro i.v. R.I. 00623720372 - M BO 020330

Francel SAS, 3 Avenue Victor Hugo, CS 80125, Chartres 28008, France SIRET 552 068 637 00057 APE 2651B, № TVA: FR84552068637, RCS Chartres B 552 068 637, SAS capital 534 400 Euro

